

RESIDENCES

— BY –

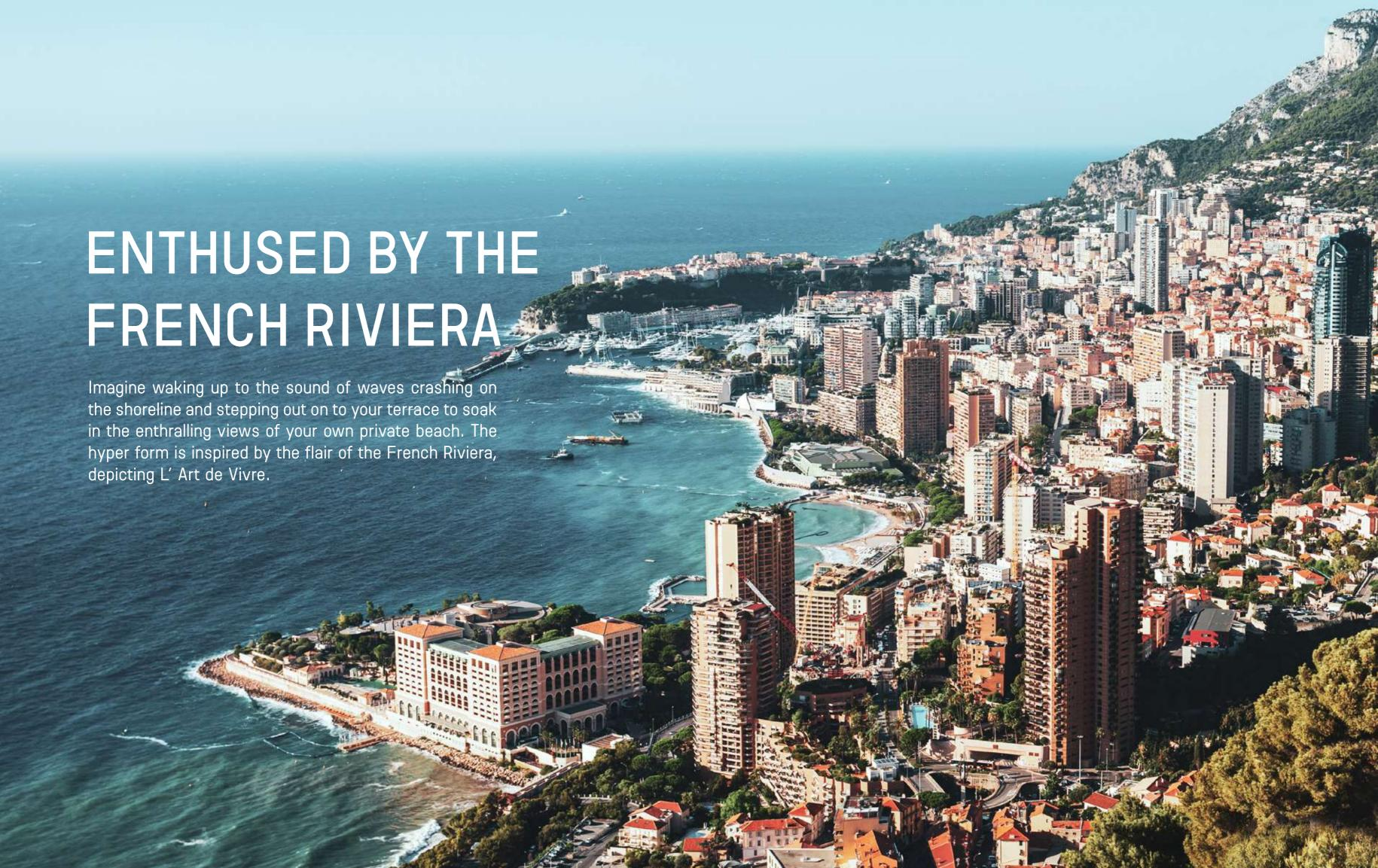
BINGHATTI

L'Art de Vivre In the heart of the metropolir

ARCHITECTURAL FORM


The hyper form is characterized by subtle contours and fluid lines. From every angle, the facade offers a new perspective, creating a visual mystique — an exquisite sculptural work forming a spirited sense of flow and movement.





BUGATTI DNA

Drawing inspiration from Bugatti's iconic super cars, the hyper form is designed to embody the essence of the brand's ingenious and visionary spirit, evoking the sense of exuberance and refinement found at Bugatti. The hyper form features high-end finishes, exquisite craftsmanship, and the latest state-of-the art smart home system derived from the Bugatti DNA — always challenging the impossible.







TABLE OF CONTENTS


O1
THE CONCEPT


02
ABOUT THE PROJECT

03
DESIGN DETAILS









THE CONCEP

INSPIRED BY INDIGENOUS NATURE

A NEW ICON IN THE CITY

The birth of an icon - the hyper tower is poised to become a landmark of architectural prowess, derived from the Bugatti and Binghatti DNA. Inspired by the world's most eminent structural masterpieces, Bugatti Residences by Binghatti is not a mere addition to city's skyline but a new icon that will stand the test of time.



BUGATTI RESIDENCES BY BINGHATTI


BUSINESS BAY



BURJ AL ARAB JUMEIRAH



DUBAI FRAME ZABEEL PARK



MUSEUM OF THE FUTURE
TRADE CENTRE 2



JUMEIRAH EMIRATES TOWERS SHEIKH ZAYED ROAD

BURJ KHALIFA

BUSINESS BAY



H CAYAN TOWER
WERS

ROAD DUBAI MARINA



ATLANTIS THE PALM
THE PALM JUMEIRAH















INDULGE IN A SENSUAL JOURNEY OF REFINED BLISS









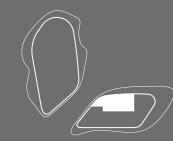






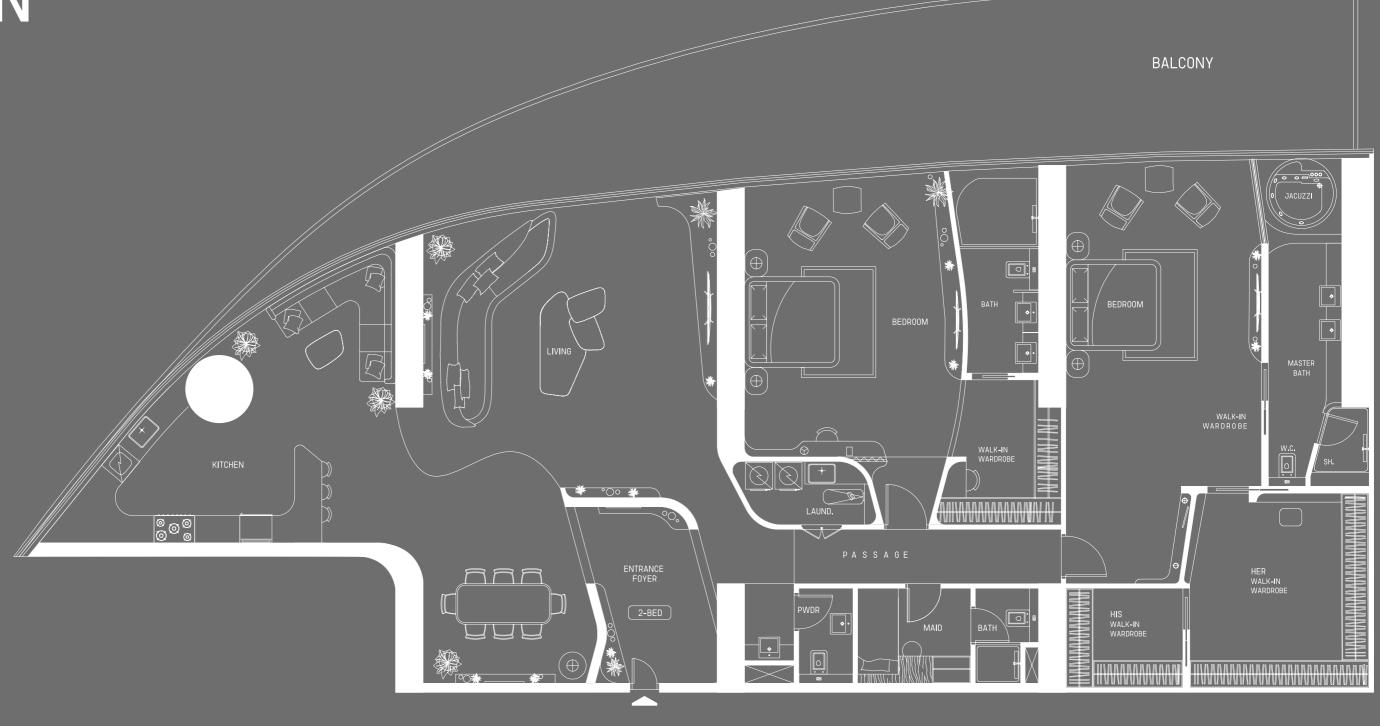
RIVIERA MANSION COLLECTION

2 BR - CANNES





LOWER LEVEL





DESIGNED TO EXUDE SOPHISTICATION AND REFINEMENT

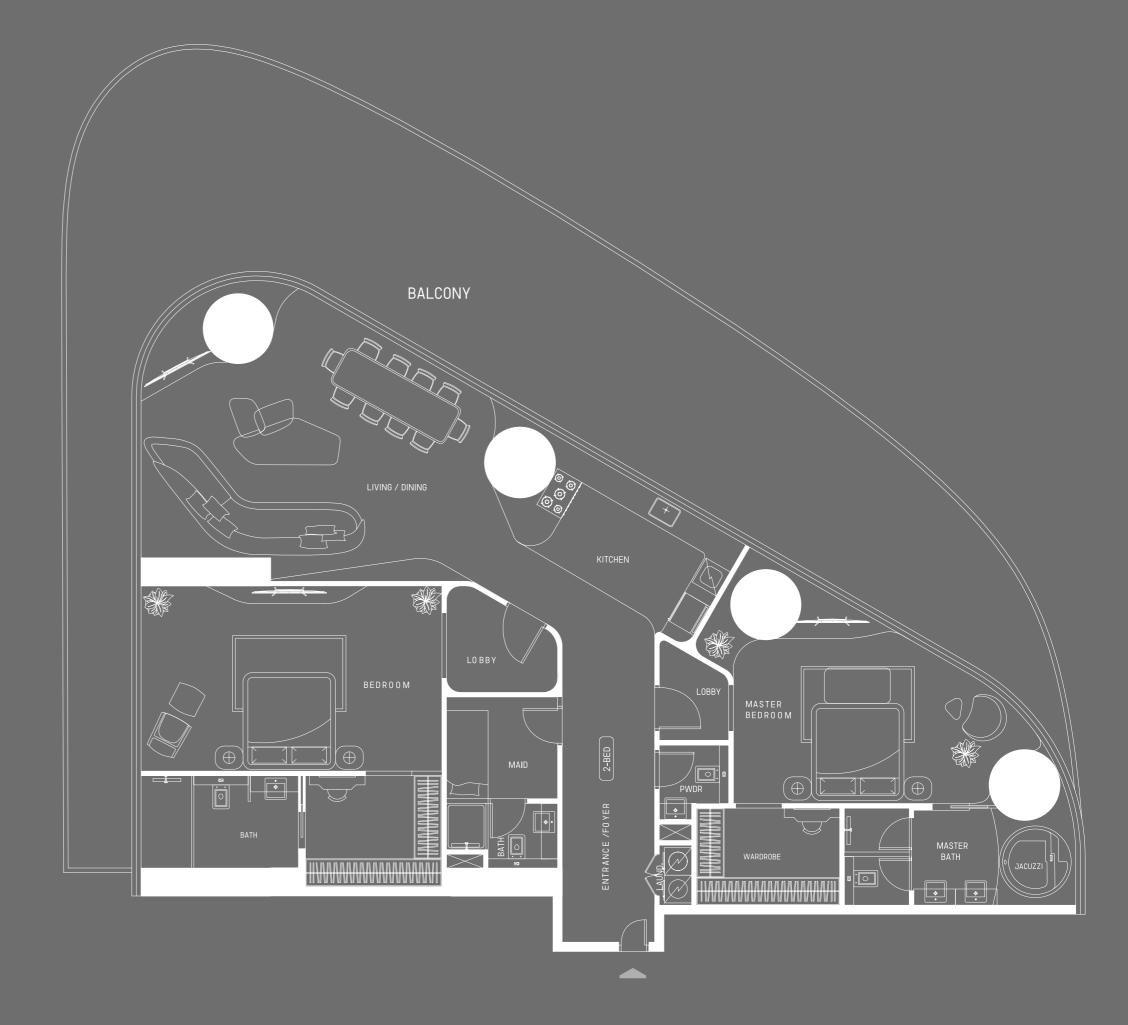
RIVIERA MANSION COLLECTION

2 BR - CANNES





MID-LEVEL



Disclaimer: 1. All stated dimensions and services whether in relation to the building, common areas or individual units are subject to government and local authority approvals. Final dimensions and services will be stated in your sales and purchase agreement 2. All room dimensions are measured to structural elements and exclude wall finishes and construction tolerances. 3. All dimensions have been provided by our consultant architects. 4. All materials, dimensions and drawings are approximate. Information is subject to change without notice. 5. Actual suite area may vary from the stated area. Drawings are not to scale. The Developer reserves the right to make any revisions whatsoever including for aesthetic purposes.


6. Calculation of suite area is measured as the area bounded by the centre line of demising or partition walls separating one unit from another unit, the exterior face of all exterior walls, and the exterior face of the corridor wall enclosing the adjoining unit. 7. Calculation of balcony area is measured as the area bounded by the centre line of demising or partition walls separating one unit from another unit, the outmost face of the enclosing guard and the external face of the adjoining balcony. 8. The units are measured at typical floor in the building. Columns may vary in size depending on the floor level. 9. For each unit type, unit sizes and details might be different and your sales and purchase agreement will contain the actual size of each specific unit.



RIVIERA MANSION COLLECTION


3 BR - ST TROPEZ





MID-LEVEL





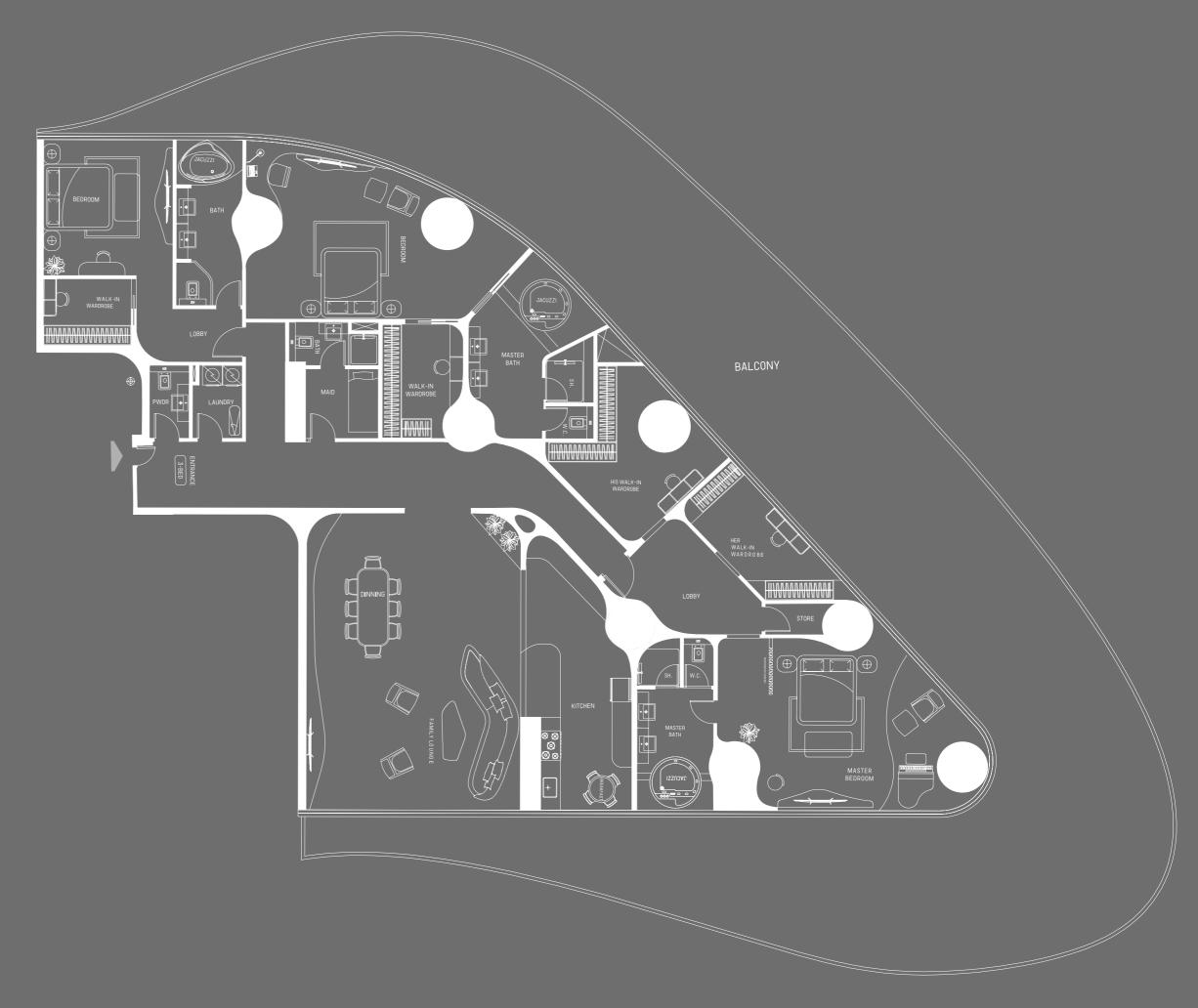
RIVIERA MANSION COLLECTION

3 BR - ST TROPEZ





MID-LEVEL



Disclaimer: 1. All stated dimensions and services whether in relation to the building, common areas or individual units are subject to government and local authority approvals. Final dimensions and services will be stated in your sales and purchase agreement 2. All room dimensions are measured to structural elements and exclude wall finishes and construction tolerances. 3. All dimensions have been provided by our consultant architects. 4. All materials, dimensions and drawings are approximate. Information is subject to change without notice. 5. Actual suite area may vary from the stated area. Drawings are not to scale. The Developer reserves the right to make any revisions whatsoever including for aesthetic purposes.

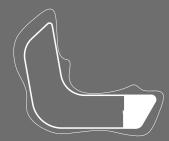
6. Calculation of suite area is measured as the area bounded by the centre line of demising or partition walls separating one unit from another unit, the exterior face of all exterior walls, and the exterior face of the corridor wall enclosing the adjoining unit. 7. Calculation of balcony area is measured as the area bounded by the centre line of demising or partition walls separating one unit from another unit, the outmost face of the enclosing guard and the external face of the adjoining balcony. 8. The units are measured at typical floor in the building. Columns may vary in size depending on the floor level. 9. For each unit type, unit sizes and details might be different and your sales and purchase agreement will contain the actual size of each specific unit.



CAPTURING THE ESSENCE OF COTE D'AZUR

RIVIERA MANSION COLLECTION

3 BR - ST TROPEZ





HIGHER-LEVEL



Disclaimer: 1. All stated dimensions and services whether in relation to the building, common areas or individual units are subject to government and local authority approvals. Final dimensions and services will be stated in your sales and purchase agreement 2. All room dimensions are measured to structural elements and exclude wall finishes and construction tolerances. 3. All dimensions have been provided by our consultant architects. 4. All materials, dimensions and drawings are approximate. Information is subject to change without notice. 5. Actual suite area may vary from the stated area. Drawings are not to scale. The Developer reserves the right to make any revisions whatsoever including for aesthetic purposes.

6. Calculation of suite area is measured as the area bounded by the centre line of demising or partition walls separating one unit from another unit, the exterior face of all exterior walls, and the exterior face of the corridor wall enclosing the adjoining unit. 7. Calculation of balcony area is measured as the area bounded by the centre line of demising or partition walls separating one unit from another unit, the outmost face of the enclosing guard and the external face of the adjoining balcony. 8. The units are measured at typical floor in the building. Columns may vary in size depending on the floor level. 9. For each unit type, unit sizes and details might be different and your sales and purchase agreement will contain the actual size of each specific unit.










AN UNRIVALED HIGH-END LIVING










CALACATTA GOLD

FLUTED TAN WOOD







BRUSHED CHROME

BRUSHED MESH

GLOSSY CHROME



CONCLUSIVE **DEXTERITY**










SODALITE BLUE MARBLE

CALACATTA GOLD

FLUTED TAN WOOD







BRUSHED MESH




GLOSSY CHROME











بـــنغاطي BINGHATTI