alana

THE VALLEY

EMAAR







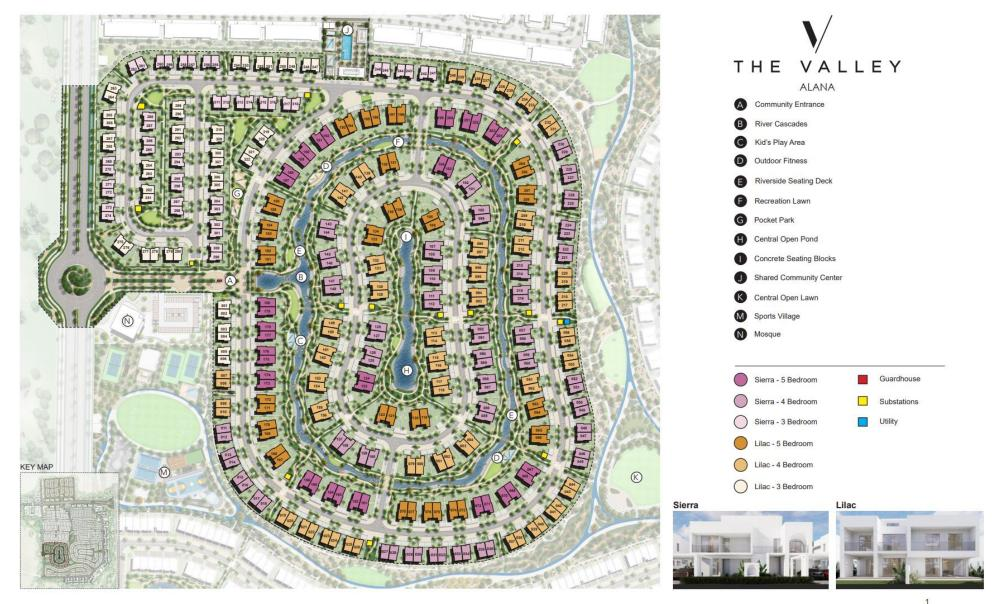
PREMIUM WATERFRONT TOWNHOUSES WITH TWO DISTINCT ARCHITECTURAL FACADES

SIERRA

Celebrating Elegance - Merging Straight Lines and Graceful Curves, this design embraces warmth and fluidity, mirroring nature's rhythm, & shaping interconnected, boundless spaces."



Alana Cluster Map – Waterfront Twin Villa Cluster With Premium Amenities



THE VALLEY



Sustainable Excellence

alana THE VALLEY

EMAAR

Visual & Sensory Retreat

alana

THE VALLEY

EMAAR

Waterfront Bliss

Floor Plans - 3 BR Twin Villas Avg Area – 3,788 SqFt, Avg Plot Size -3,456 SqFt



- Spacious Layouts
- Separate Formal & Informal Living Room
- Roof Terrace With Family Lounge
- Semi Closed Fully Fitted Kitchens

Floor Plans - 4 BR Twin Villas Avg Area –4157 SqFt, Avg Plot Size - 4147 SqFt




- o Spacious Layouts
- Separate Formal & Informal Living Room
- Roof Terrace With Family Lounge
- Semi Closed Fully Fitted Kitchens

Floor Plans - 5 BR Twin Villas

Avg Area – 4,859 SqFt, Avg Plot Size - 5,096 SqFt




- Spacious Layouts
- Separate Formal & Informal Living Room
- Roof Terrace With Family Lounge
- Semi Closed Fully Fitted Kitchens



URBAN SOPHISTICATION

alana THE VAREY

EMAAR



alana

THE VALLEY

PAYMENT PLAN

Instalment	Payment %	Due Date
Down payment	10%	Oct-23
2nd Instalment	10%	Dec-23
3rd Instalment	10%	Apr-24
4th Instalment	10%	Aug-24
20% Construction Completion	15%	Apr-25
40% Construction Completion	15%	Oct-25
60% Construction Completion	10%	Mar-26
80% Construction Completion	10%	Sep-26
100% Construction Completion	10%	May-27

Handover Date – May 2027